

FHC Quick user guide for video consults

Carrying out a patient video consultation in MedTech 32

Part 1: Invite a patient to join a call

Using MMH email icon

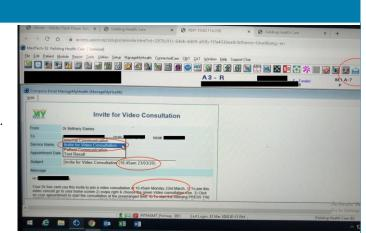
STEP 1: Go into MedTech 32 and Bring up your Patients details.

STEP 2: Click on the icon. A new window will pop up. See below if there is no icon.

STEP 3: Select "Invite for Video Consultation" from "Service Name" Drop Down

STEP 4: Optional - Customise the Title and the message body of the email with a date & time you would like them to join

STEP 5: Click on *Send Invite* your patient will be sent an email.




Alternative without MMH icon

IF YOU DON'T HAVE



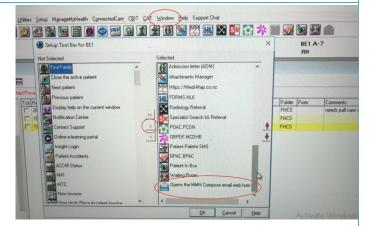
STEP 1: Go To: "Window" "ToolBar" "Set-UP" - A New Window will pop up.

STEP 2: Scroll down the left windowpane until



Click to highlight.

STEP 3: Press the icon to move the into the right windowpane.



<u>Note</u> if there are too many icons you will need to remove one by moving from right to left window.

THINGS TO NOTE

1. The Patient can only use a Tablet or SmartPhone. NOT a Laptop/Desktop. The Patient will need to create a ManageMyHealth logon

Part 2: Initiate A Video Call From ManageMyHealth

STEP 1 - Go to ManageMyHealth Portal

USING CHROME BROWSER

Goto: ManageMyHealth

https://www.managemyhealth.co.nz/

SELECT: "I AM A GP"

I'm a GP

<u>Hint</u>: Use Chrome Browser. Internet Explorer won't work

STEP 2: LOGIN



firstname.sirname@FHC.co.nz

Or

firstname.sirname@FHC.nz

<u>Password</u> (not the same as MedTech unless you used the same password twice)

<u>Hint</u>: Follow Password Reset if you have forgotten your password

STEP 3: ACTIVATE CALL

On the "ManageMyHealth" home screen.

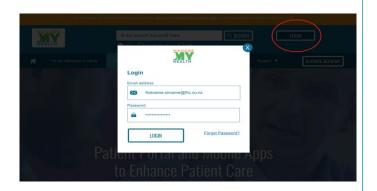
Click on "On Demand Video Consultation"

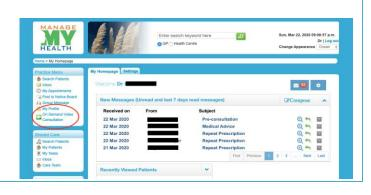
On Demand Video Consultation



PLEASE SWITCH TO GOOGLE CHROME BROWSER









STEP 4: ACTIVATE CALL

Find the "on demand" call that you want to initiate from the list.

Click on "Video Camera Icon" next to the call.

Say "YES" to Pop-UP



<u>Note</u>: if nothing happens, check you are using chrome browser not Internet Explorer.

Enter search keyword here Or Jong and Change Appearance Or Demand Video Consultation On Deman

STEP 5: START CALL

"A NEW Browser Window Will Open"

If not selected, run through the menu items to select on board. "Camera" "Microphone" "Speaker"

Press The to connect to call*

Toggle Camera on/off

Toggle Mute on/off

Hang Up Call

TIP*: Often the button is hidden at the bottom and you will need to scroll down the window.

